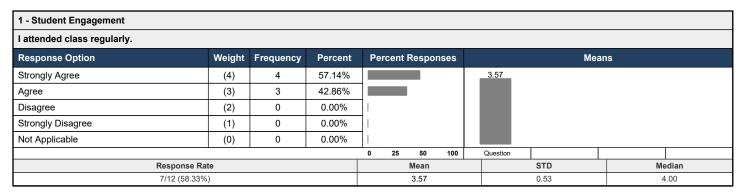
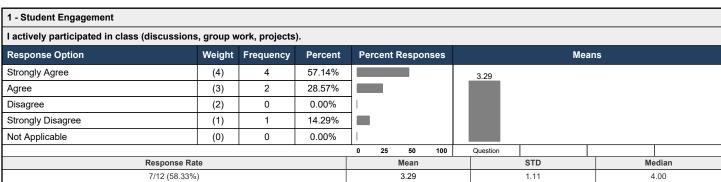
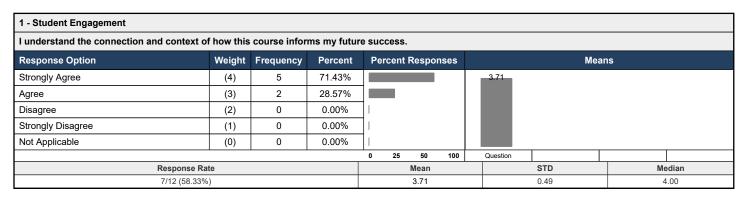
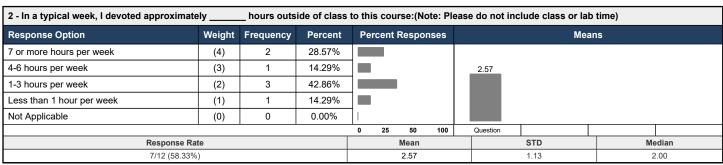
Course: BIO-441-01-FA20: BIO-441-01

Instructor: Cody Porter \*
Response Rate: 7/12 (58.33 %)



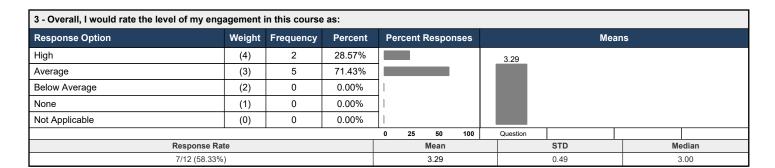






Course: BIO-441-01-FA20: BIO-441-01

Instructor: Cody Porter \*
Response Rate: 7/12 (58.33 %)



### 4 - Why were you engaged (or not engaged) in this course?

Response Rate 3/12 (25%)

- I knew very little about birds coming into the class and was excited to expand upon that.
- I absolutely loved the topics we went over.
- I found learning about birds fun

#### 5 - What advice would you give to another student who is considering taking this course?

Response Rate 4/12 (33.33%)

- Quizlets will be your saving grace for lab, use them. Also, try to participate in the weekly discussions, they are a lot of fun and it helps connect a lot of other ideas from the class
- Practice, practice, practice, practice. Keep an eye out wherever you go and either bring your field guide or download one (or three) for reference. Getting good with binoculars is essential, too. It's frustrating to finally find the bird only for it to fly off.
- Study. Study. STUDY.
- Study bird calls and identification, the quizzes add up.

| 6 - About the Course                    |            |           |         |       |         |       |          |      |    |      |
|---|------------|-----------|---------|-------|---------|-------|----------|------|----|------|
| Course expectations and objectives were | learly sta | ted.      |         |       |         |       |          |      |    |      |
| Response Option                         | Weight     | Frequency | Percent | Perce | nt Resp | onses |          | Mea  | ns |      |
| Strongly Agree                          | (4)        | 5         | 71.43%  |       |         |       | 3.71     |      |    |      |
| Agree                                   | (3)        | 2         | 28.57%  |       |         |       |          |      |    |      |
| Disagree                                | (2)        | 0         | 0.00%   | 1     |         |       |          |      |    |      |
| Strongly Disagree                       | (1)        | 0         | 0.00%   | 1     |         |       |          |      |    |      |
| Not Applicable                          | (0)        | 0         | 0.00%   | 1     |         |       |          |      |    |      |
|   |            |           |         | 0 2   | 5 50    | 100   | Question |      |    |      |
| Response Ra                             | te         |           |         |       | Mean    |       |          | STD  | Me | dian |
| 7/12 (58.33%                            | n)         |           |         |       | 3.71    |       |          | 0.49 | 4  | .00  |

| 6 - About the Course                     |             |                |         |      |            |     |          |      |     |       |
|--|-------------|----------------|---------|------|------------|-----|----------|------|-----|-------|
| Course materials were well prepared, org | anized, and | d easily acces | sible.  |      |            |     |          |      |     |       |
| Response Option                          | Weight      | Frequency      | Percent | Perc | ent Respon | ses |          | Mea  | ıns |       |
| Strongly Agree                           | (4)         | 6              | 85.71%  |      |            |     | 3.86     |      |     |       |
| Agree                                    | (3)         | 1              | 14.29%  |      |            |     |          |      |     |       |
| Disagree                                 | (2)         | 0              | 0.00%   | 1    |            |     |          |      |     |       |
| Strongly Disagree                        | (1)         | 0              | 0.00%   | 1    |            |     |          |      |     |       |
| Not Applicable                           | (0)         | 0              | 0.00%   | 1    |            |     |          |      |     |       |
|  | •           |                |         | 0    | 25 50      | 100 | Question |      |     |       |
| Response R                               | ate         |                |         |      | Mean       |     |          | STD  | Me  | edian |
| 7/12 (58.33                              | %)          |                | ·       |      | 3.86       |     |          | 0.38 | 4   | 1.00  |

Course: BIO-441-01-FA20: BIO-441-01

Instructor: Cody Porter \*
Response Rate: 7/12 (58.33 %)

| 6 - About the Course                 |                     |                |              |        |       |        |        |           |      |     |       |
|--------------------------------------|---------------------|----------------|--------------|--------|-------|--------|--------|-----------|------|-----|-------|
| Tests, projects, discussion question | ons, labs, and lear | ning activitie | s related to | the ma | in co | ncepts | of the | e course. |      |     |       |
| Response Option                      | Weight              | Frequency      | Percent      | Perc   | ent F | Respon | ses    |           | Mea  | ans |       |
| Strongly Agree                       | (4)                 | 6              | 85.71%       |        |       |        |        | 3.86      |      |     |       |
| Agree                                | (3)                 | 1              | 14.29%       |        |       |        |        |           |      |     |       |
| Disagree                             | (2)                 | 0              | 0.00%        |        |       |        |        |           |      |     |       |
| Strongly Disagree                    | (1)                 | 0              | 0.00%        | 1      |       |        |        |           |      |     |       |
| Not Applicable                       | (0)                 | 0              | 0.00%        | 1      |       |        |        |           |      |     |       |
|                                      |                     |                |              | 0      | 25    | 50     | 100    | Question  |      |     |       |
| Res                                  | ponse Rate          |                |              |        |       | Mean   |        |           | STD  | Me  | edian |
| 7/1                                  | 2 (58.33%)          |                |              |        |       | 3.86   |        |           | 0.38 | 4   | 1.00  |

| 6 - About the Course                 |                  |              |         |        |       |      |          |      |     |     |
|--------------------------------------|------------------|--------------|---------|--------|-------|------|----------|------|-----|-----|
| The course was intellectually challe | enging and advan | ced my learn | ing.    |        |       |      |          |      |     |     |
| Response Option                      | Weight           | Frequency    | Percent | Percen | Respo | nses |          | Mea  | ins |     |
| Strongly Agree                       | (4)              | 5            | 71.43%  |        |       |      | 3.71     |      |     |     |
| Agree                                | (3)              | 2            | 28.57%  |        |       |      |          |      |     |     |
| Disagree                             | (2)              | 0            | 0.00%   | 1      |       |      |          |      |     |     |
| Strongly Disagree                    | (1)              | 0            | 0.00%   | 1      |       |      |          |      |     |     |
| Not Applicable                       | (0)              | 0            | 0.00%   | 1      |       |      |          |      |     |     |
|                                      |                  |              |         | 0 25   | 50    | 100  | Question |      |     |     |
| Resp                                 | onse Rate        |              |         |        | Mean  |      |          | STD  | Med | ian |
| 7/12                                 | (58.33%)         |              |         | •      | 3.71  |      |          | 0.49 | 4.0 | 00  |

### 7 - Would you recommend this course? Why or why not? Response Rate 4/12 (33.33%)

- Yes! It was a fun class and I learned so much from it.
- Yes; the course covers hundreds of species and at the end, I feel like I barely scratched the surface. An excellent course for beginners, but also helps to expand upon more concepts of bird behavior and ecology, so there is a lot to offer for even the more veteran birders.
- I would definitely recommend this course to anyone that loves birds.
- Yes, learning about birds was a lot of fun. However, it is very challenging to keep a good grade. I am a straight A student and both classes I have been in that Dr. porter taught I had trouble keeping a low B or high C, even though the other classes I took I have A's. The study guides do not help, and in this class they had far too much information than what is on the exam's. This classes exams are primarily essay questions (usually 6) so i would have prefered to be more prepared than I felt the study guide helped me. I understood the topics, I even would get excited after class and discuss what I learned with friends. I understood the topic and even had fun learning about the topic, it was extremely disheartening that the exams did not reflect that. I did well on every assignment and quiz that was given to me, the exams are a butt kicker.

| O Alexander                   |                       |             |         |    |       |        |     |          |      |     |      |
|-------------------------------|-----------------------|-------------|---------|----|-------|--------|-----|----------|------|-----|------|
| 8 - About the Instructor      |                       |             |         |    |       |        |     |          |      |     |      |
| The instructor demonstrated k | nowledge of the subje | ect matter. |         |    |       |        |     |          |      |     |      |
| Response Option               | Weight                | Frequency   | Percent | Pe | rcent | Respon | ses |          | Mea  | ins |      |
| Strongly Agree                | (4)                   | 6           | 85.71%  |    |       |        |     | 3.86     |      |     |      |
| Agree                         | (3)                   | 1           | 14.29%  |    |       |        |     |          |      |     |      |
| Disagree                      | (2)                   | 0           | 0.00%   | 1  |       |        |     |          |      |     |      |
| Strongly Disagree             | (1)                   | 0           | 0.00%   |    |       |        |     |          |      |     |      |
| Not Applicable                | (0)                   | 0           | 0.00%   | 1  |       |        |     |          |      |     |      |
|                               | •                     |             |         | 0  | 25    | 50     | 100 | Question |      |     |      |
|                               | Response Rate         |             |         |    |       | Mean   |     |          | STD  | Me  | dian |
|                               | 7/12 (58.33%)         |             | _       |    |       | 3.86   |     |          | 0.38 | 4   | .00  |

**Course:** BIO-441-01-FA20: BIO-441-01

Instructor: Cody Porter \*
Response Rate: 7/12 (58.33 %)

| 8 - About the Instructor       |                      |              |                |                   |          |        |
|--------------------------------|----------------------|--------------|----------------|-------------------|----------|--------|
| The instructor helped students | nterpret the subject | matter and c | ritically thin | k about material. |          |        |
| Response Option                | Weight               | Frequency    | Percent        | Percent Responses | Mea      | ns     |
| Strongly Agree                 | (4)                  | 6            | 85.71%         |                   | 3.86     |        |
| Agree                          | (3)                  | 1            | 14.29%         |                   | _        |        |
| Disagree                       | (2)                  | 0            | 0.00%          | I                 | _        |        |
| Strongly Disagree              | (1)                  | 0            | 0.00%          | I                 | _        |        |
| Not Applicable                 | (0)                  | 0            | 0.00%          | I                 |          |        |
|                                | •                    |              |                | 0 25 50 100       | Question |        |
| 1                              | Response Rate        |              |                | Mean              | STD      | Median |
|                                | 7/12 (58.33%)        |              |                | 3.86              | 0.38     | 4.00   |

| 8 - About the Instructor             |                  |              |              |            |             |       |                |           |     |       |
|--------------------------------------|------------------|--------------|--------------|------------|-------------|-------|----------------|-----------|-----|-------|
| The instructor provided meaningful a | and helpful feed | back by ansv | vering quest | ions and c | larifying c | oncep | ots/areas of o | onfusion. |     |       |
| Response Option                      | Weight           | Frequency    | Percent      | Percent    | Response    | s     |                | Mea       | ans |       |
| Strongly Agree                       | (4)              | 6            | 85.71%       |            |             |       | 3.86           |           |     |       |
| Agree                                | (3)              | 1            | 14.29%       |            |             |       |                |           |     |       |
| Disagree                             | (2)              | 0            | 0.00%        | 1          |             |       |                |           |     |       |
| Strongly Disagree                    | (1)              | 0            | 0.00%        | 1          |             |       |                |           |     |       |
| Not Applicable                       | (0)              | 0            | 0.00%        | 1          |             |       |                |           |     |       |
|                                      | •                |              |              | 0 25       | 50 1        | 00    | Question       |           |     |       |
| Respo                                | nse Rate         |              |              |            | Mean        |       |                | STD       | Me  | edian |
| 7/12 (                               | 58.33%)          |              |              |            | 3.86        |       |                | 0.38      | 4   | 1.00  |

| 8 - About the Instructor         |                       |               |               |            |          |          |          |          |      |     |       |
|----------------------------------|-----------------------|---------------|---------------|------------|----------|----------|----------|----------|------|-----|-------|
| The instructor was available for | student-faculty inter | action outsid | le of class ( | office vis | its, pho | ne calls | s, and e | emails). |      |     |       |
| Response Option                  | Weight                | Frequency     | Percent       | Perce      | nt Resp  | onses    |          |          | Меа  | ins |       |
| Strongly Agree                   | (4)                   | 6             | 85.71%        |            |          |          | 3        | 3.86     |      |     |       |
| Agree                            | (3)                   | 1             | 14.29%        |            |          |          |          |          |      |     |       |
| Disagree                         | (2)                   | 0             | 0.00%         | 1          |          |          |          |          |      |     |       |
| Strongly Disagree                | (1)                   | 0             | 0.00%         | Ī I        |          |          |          |          |      |     |       |
| Not Applicable                   | (0)                   | 0             | 0.00%         | 1          |          |          |          |          |      |     |       |
|                                  | •                     |               |               | 0 2        | 5 50     | 100      | Qı       | uestion  |      |     |       |
|                                  | Response Rate         |               |               |            | Mean     |          |          |          | STD  | M   | edian |
|                                  | 7/12 (58.33%)         |               |               |            | 3.86     |          |          |          | 0.38 | 4   | 1.00  |

| 8 - About the Instructor         |                      |              |            |     |      |       |      |   |          |      |     |       |
|----------------------------------|----------------------|--------------|------------|-----|------|-------|------|---|----------|------|-----|-------|
| The instructor made effective us | se of class time and | was prepared | for class. |     |      |       |      |   |          |      |     |       |
| Response Option                  | Weight               | Frequency    | Percent    | Per | cent | Respo | nses |   |          | Mea  | ıns |       |
| Strongly Agree                   | (4)                  | 6            | 85.71%     |     |      |       |      |   | 3.86     |      |     |       |
| Agree                            | (3)                  | 1            | 14.29%     |     |      |       |      |   |          |      |     |       |
| Disagree                         | (2)                  | 0            | 0.00%      | 1   |      |       |      |   |          |      |     |       |
| Strongly Disagree                | (1)                  | 0            | 0.00%      | 1   |      |       |      |   |          |      |     |       |
| Not Applicable                   | (0)                  | 0            | 0.00%      | 1   |      |       |      |   |          |      |     |       |
|                                  | •                    |              |            | 0   | 25   | 50    | 100  | 0 | Question |      |     |       |
| I                                | Response Rate        |              |            |     |      | Mean  |      |   |          | STD  | Me  | edian |
|                                  | 7/12 (58.33%)        |              |            |     |      | 3.86  |      |   |          | 0.38 | 4   | 1.00  |

**Course:** BIO-441-01-FA20: BIO-441-01

Instructor: Cody Porter \*
Response Rate: 7/12 (58.33 %)

### $\ensuremath{\mathbf{9}}$ - Would you recommend this instructor? Why or why not?

Response Rate 4/12 (33.33%)

- Dr. Porter is fantastic. I had some personal issues going on throughout the semester and he went out of his way to help me every step of the way. He made sure that we understood the concepts and engaged with the students in a way that made me feel comfortable to participate. I am very happy that LMC has gotten such a wonderful teacher!
- Yes; knowledgable, approachable and able to explain concepts in an understandable way. Not to mention, his enthusiasm for the material is infectious.
- I definitely would. He is very knowledgeable and understanding.
- Yes. Dr. Porter was very helpful answering questions and helping me learn the subject. I especially enjoyed when we went bird watching for lab. He would respond to emails quickly answering any questions on assignments.

| 10 - Did this course have modif | ications due to Covid | I-19?(e.g. hyb | orid course, | etc.) |       |            |      |          |      |     |       |
|---------------------------------|-----------------------|----------------|--------------|-------|-------|------------|------|----------|------|-----|-------|
| Response Option                 | Weight                | Frequency      | Percent      | Pe    | rcent | Respo      | nses |          | Mea  | ıns |       |
| Yes                             | (1)                   | 7              | 100.00%      |       |       |            |      |          |      |     |       |
| No                              | (2)                   | 0              | 0.00%        | I     |       |            |      | 1.00     |      |     |       |
|                                 |                       |                |              |       |       |            | 400  | 0 15     |      |     | ı     |
|                                 | Response Rate         |                |              | U     | 25    | 50<br>Mean | 100  | Question | STD  | Me  | edian |
|                                 | 7/12 (58.33%)         |                |              |       |       | 1.00       |      |          | 0.00 | 1   | 1.00  |

| Response Option | Weight        | Frequency | Percent | Percent F | Response | es  |          | Mear | ıs |      |
|-----------------|---------------|-----------|---------|-----------|----------|-----|----------|------|----|------|
| Yes             | (1)           | 1         | 14.29%  |           |          |     | 1.86     |      |    |      |
| No              | (2)           | 6         | 85.71%  |           |          |     |          |      |    |      |
|                 |               |           |         | _         |          |     |          |      |    |      |
|                 |               |           |         | 0 25      | 50 1     | 100 | Question |      |    |      |
|                 | Response Rate |           |         | - 1       | Mean     |     |          | STD  | Me | dian |
|                 | 7/12 (58.33%) |           |         |           | 1.86     |     |          | 0.38 | 2  | .00  |

| Response Option | Weight        | Frequency | Percent | Percer | t Respor | nses |          | Mea  | ns |      |
|-----------------|---------------|-----------|---------|--------|----------|------|----------|------|----|------|
| Yes             | (1)           | 1         | 14.29%  |        |          |      | 1.86     |      |    |      |
| No              | (2)           | 6         | 85.71%  |        |          |      |          |      |    |      |
|                 |               |           |         | _      |          |      |          |      |    |      |
|                 |               |           |         | 0 25   | 50       | 100  | Question |      |    |      |
| Re              | esponse Rate  |           |         |        | Mean     |      |          | STD  | Me | dian |
| 7               | 7/12 (58.33%) |           |         |        | 1.86     |      |          | 0.38 | 2  | .00  |

| Response Option | Weight | Frequency | Percent | Percent Responses |    |    |      | Means    |  |        |  |  |
|-----------------|--------|-----------|---------|-------------------|----|----|------|----------|--|--------|--|--|
| Response Option | Weight |           |         | Percent Responses |    |    | 1562 | Wearis   |  |        |  |  |
| Yes             | (1)    | 1         | 14.29%  |                   |    |    |      | 1.86     |  |        |  |  |
| No              | (2)    | 6         | 85.71%  |                   |    |    |      |          |  |        |  |  |
|                 |        | ,         |         | _                 |    |    |      |          |  |        |  |  |
|                 |        |           |         | 0                 | 25 | 50 | 100  | Question |  |        |  |  |
| Response Rate   |        |           |         | Mean              |    |    |      | STD      |  | Median |  |  |
| 7/12 (58.33%)   |        |           |         | 1.86              |    |    |      | 0.38     |  | 2.00   |  |  |

**Course:** BIO-441-01-FA20: BIO-441-01

Instructor: Cody Porter \*
Response Rate: 7/12 (58.33 %)

| 14 - Overall, do you have any concerns or suggestions about classroom health and safety practices for this course? |        |           |         |                   |    |    |      |          |      |  |        |  |
|--|--------|-----------|---------|-------------------|----|----|------|----------|------|--|--------|--|
| Response Option  | Weight | Frequency | Percent | Percent Responses |    |    | nses | Means    |      |  |        |  |
| Yes  | (1)    | 0         | 0.00%   |                   |    |    |      | 2.00     |      |  |        |  |
| No   | (2)    | 7         | 100.00% |                   |    |    |      |          |      |  |        |  |
|  |        |           |         |                   |    |    |      |          |      |  |        |  |
|  |        |           |         | 0                 | 25 | 50 | 100  | Question |      |  |        |  |
| Response Rate  |        |           |         | Mean              |    |    |      |          | STD  |  | Median |  |
| 7/12 (58.33%)  |        |           | 2.00    |                   |    |    |      | 0.00     | 2.00 |  |        |  |